

GPT-9000 Series

Electrical Safety Tester



FEATURES

- 500VA and 200VA AC Test Capacity
- 240x64 Ice Blue Dot Matrix LCD
- Manual/Auto Mode
- Function Key for Quick Selecting
- High Intensity Flash for Caution & Status Indication
- Safety Interlock Function
- Zero Crossing Turn-on Operation
- Controllable Ramp-up Time
- RMS Current Measurement
- + High Resolution : $1 \mu \text{A}$ for Measuring Current, 2V for Setting Voltage
- PWM Switching Amplifier to Enhance the Power Efficiency and Reliable Testing
- Max. 100 Memory Block for Test Condition(Step) Setting. And Each Step can be Named Individually
- Remote Terminal on the Front Panel for "Start" and "Stop" Control by External
- Interface : RS-232C, USB Device, Signal I/O and GPIB (Optional)



A Solid Foundation for Reliable, Safe and Practical Safety Compliance Testing.

The GPT-9900 series is built upon a platform of AC 500VA, and the GPT-9800 series is built upon a platform of AC 200VA maximum power output. Each series with 4 models, The GPT-9904 and GPT-9804 are a 4-in-1 model capable of performing AC withstanding, DC withstanding, insulation resistance and ground bond tests. The GPT-9903A and GPT-9803 are a 3-in-1 model capable of performing AC withstanding, DC withstanding and insulation resistance tests. The GPT-9902A and GPT-9802 are capable of performing both AC and DC withstanding tests, whereas the GPT-9901A and GPT-9801 are able to perform AC withstanding test. The high-efficiency PWM amplifier is the core of both series platform design to impede the influence from the voltage fluctuation of input AC source. Each series supports the major test items among all the needed for the compliance of the safety standards such as IEC, EN, UL, CSA, GB, JIS and other safety regulations.

Following a tidy and easy-to-use design concept, the both series are equipped with a simple & clear panel layout, a high resolution dot matrix LCD display, and color LED indicators, allowing operators to interpret measurement results easily and quickly. All major test functions, including AC withstanding (AC 5kV), DC withstanding (DC 6kV), insulation resistance (DC 50V ~ 1000V) and ground bond (AC 32A max.) tests, are performed under a high-stability voltage or current output with high-resolution measurement results. Further more, the test duration, ramp up time and upper/lower limits of the tripping current/resistance are fully-adjustable to accommodate a wide variety of safety tests with accurate measurement results.

The unique "Sweep" function of the GPT-9900 series is able to display the test results point by point all through the testing period to form a trace graph. This graphic display performs the characteristic verification of a DUT through observing the parameter response to the changes of the applied voltage or current or testing time.

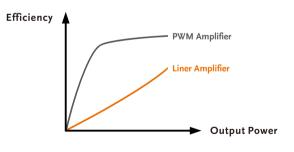
Other significant functions and features are also incorporated with both series such as the output voltage is automatically cut off (within 150 μ s) upon the detection of an abnormal output voltage or a trip of current limits during test to protect the operator from hazardous injury and automatically discharges a DUT after test to eliminate excessive voltage on a DUT, the open-circuit detection to ensure proper connections of apparatus for ground bond test, 100 sets of memory to save and recall the panel settings for individual or sequential tests, a remote output on-off terminal on the front panel and a signal I/O port in the rear panel provided as the means for remote start/stop control of the safety tester, and RS-232C, USB and GPIB (optional) interfaces available for PC remote control and test result logging.

A. UNIQUE SWEEP FUNCTION FOR DUT CHARACTERISTICS ANALYSIS

CUIDETEK CPT-9904 AC/IC: Mitmateling Model: Incador: Nanone Count Base Tester U(KU): 1, 049 4, 00 5010.0 U

The GPT-9900 Series has a unique sweep function to show the trace graph of test results of the device under test. The test readings are recorded point by point according to the setting of the applied test voltage or current and the testing duration (ramp-up time + timer) to form a trace of parameter response. On this sweep graph, users can use a moveable cursor to locate the point of specific time or specific amount of applied source (voltage or current) within test period to know the measurement result of this point. It helps users to verify the changes of measured parameter (current or resistance) all thorough the test process, instead of just obtaining one final value at the end.

B. HIGH EFFICIENCY AND HIGH STABILITY OUTPUT



PWM Amplifier Efficiency

Unlike the conventional safety tester design that uses variable voltage transformer and class AB amplifier to provide testing voltage, the GPT-9900 Series, carrying a high-efficiency PWM amplifier design, generates output source up to 98% efficiency. This greatly reduces the amount of power loss to heat and therefore lowers the temperature within the cabinet of the GPT-9900 Series. The suppression of temperature rise during heavy-duty operations of the tester significantly increases its reliability and service lifetime. In addition, as PWM amplifier is comparatively more resistant to the fluctuations of input power voltage, a stable high-voltage output with less than 1% regulation is provided by the GPT-9900 Series to perform precision tests of the DUT.



High Adjustment & Measurement Resolution

In order to provide high accuracy testing for production test, regulation compliance, and characteristic verification, the withstanding test voltage (AC 5kV/DC 6kV) of the GPT-9900 Series can be adjusted in 2V steps, while the current measurement can be done with 1 μ A resolution and \pm (1.5% + 30 μ A) accuracy to enable small leakage current measurements of the products or the components. In addition, the test voltage of insulation resistance of the GPT-9900 Series can be adjusted in 50V steps within the DC output range from 50V to 1kV, carrying a measurement accuracy of \pm (10% of reading +1 count) at full scale (2000M Ω /9.999G Ω) and \pm (15% of reading +1 count) at full scale (50.00G Ω). This provides the flexibility for performing Insulation Resistance (IR) measurements under variable levels of applied voltage. As the majority of safety regulations need an AC source for ground bond testing, the GPT-9900 Series provides 6Vac voltage (open circuit) and 3A~32Aac current for ground bond test. Furthermore, open circuit detection (via SOURCE H, SENSE H and SOURCE L terminals) for ground bond test is also provided to check whether the test apparatus is properly connected before the start of a test. This is to ensure the ground bond test is done accurately without any unnoticeable misconnection of the test leads and the test terminals.

With these capabilities, the user is able to perform various safety tests and verifications with high flexibility, accuracy and confidence.

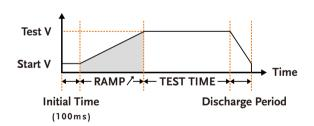
D. SAFETY GUARDING THROUGHOUT THE TESTING PERIOD



Zero-Crossing Operation

Once the GPT-9900 Series is turned on, the protection functions to protect operator and DUT are always in operation throughout the testing period. When the power is turned on, the GPT-9900 Series immediately goes through the self-check procedures to ensure that all test functions are performed under normal conditions, as the first protection function being applied.

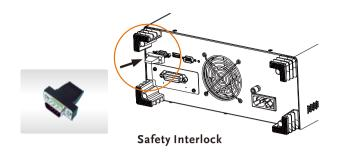
The second protection function is activated once the "Start" (output) button is pressed. At the first moment of start up, the GPT-9900 will send a detection voltage (~50V) during the initialization period (100ms) to check whether the DUT has any short circuit due to poor insulation before the high voltage is applied. This is to prevent high voltage or current from returning to the DUT during the test time. To protect DUT from insulation breakdown caused by the rapid increase of test voltage



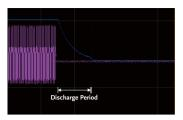
Output Voltage Variation in One Test Cycle

at power-on and avoid flashover or arcing phenomena that could affect the test results, the GPT-9900 Series has a Zero Crossing Turn-On feature, which ensures the output always starts from the zero crossing of a sine wave. Moreover, the adjustable voltage ramp-up time ($0.1s \sim 999.9s$) allows the test voltage to slowly rise to the set test voltage to reduce the risk of damaging DUT during mandatory production testing.

Furthermore, after the voltage has ramped to the set test voltage, the GPT-9900 will continue monitoring the voltage and cut off power output once any irregularity is detected. This provides both the safety tester and the operator with a high level protection, which allows the test to be done in a safe and accurate manner.



The GPT-9900 Series also offers multiple protection designs to ensure operator safety in operating the safety tester. The interlock function provides the hardware key protection for voltage output. When the interlock function is activated, the testing voltage will present at the output ONLY when the dedicated interlock key is attached to the Signal I/O port on the rear side. When the test is not intended to executed, removing the interlock key can inhibit the voltage output to prevent the hazard of high voltage output. Except connecting with the key, two inputs of the Signal I/O port can be connected alone to a senor switch



Fast Cutoff in 150µs

installed in safety test system. If there is any unexpected object is detected to intrude into the system, the output is disabled and thus prevents the operator from exposure to hazardous voltages/currents. In addition, the GPT-9900 Series can quickly cut off the high voltage output within 150µs when the test has completed, the high/low limits have been reached or the emergent stop caused by an abnormal situation. Lastly, when a test has stopped, the unit also automatically discharges the voltage across the DUT to reduce the risk of injury to operator.

F.



High Intensity Indicators

The 240 x 64 LCD displays not only the setting parameters but also the test conditions, measurement values and DUT inspection results (PASS or FAIL) in a legible pattern. The LED indicators in different colors alert the operator to the status of the safety tester to avoid any possible risk.



Large LCD and Function Keys

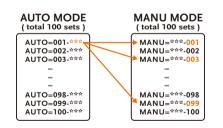
For example, the status indicator sitting above the high voltage output terminal will automatically blink when a high voltage presents at output. In addition, the function keys arranged below the LCD display provide convenient operation that test setup can be easily done by fewer key punches.

G. CONVENIENT MANUAL AND AUTOMATED TEST



Variety of Control Methods

In order to comply with all safety regulations, the GPT-9900 series also offers a large number of memory locations (100 sets in total) to store a variety of test conditions. When a test condition is saved to one of the 100 fixed memory locations, a unique test file name (up to 12 characters) can also be assigned to its memory location. For example, the test file name "IEC61010AH" (IEC61010 AC Withstanding test) can saved and recalled for future use. Any test conditions that have been previously stored can be used for a single test or combined together for automatic testing- eliminating the need to perform a series of tests manually.



AUTO Testing include Multiple MANU Processing

In addition to using the START/STOP buttons on the front panel to control the safety tester, the GPT-9900 Series also provides a remote terminal for connection to an external remote controller and a signal I/O port on the rear panel for connection to a PLC interface for actuator control. Furthermore with RS-232C and USB as standard (GPIB optional) for all the models in the GPT-9900 Series, retrieving test data and results is convenient via a PC connection.

PANEL INTRODUCTION

- 1. 240 x 64 Ice blue matrix LCD display, supporting a grater view of setting parameters and testing results
- 2. High intensity LED indicators to show the status of safety tester
- 3. Withstanding high voltage output for AC 5kV max. and DC 6kV max. in 2V per step; insulation resistance test from 50V~1000V in 50V per step
- 4. Quick selecting function keys, corresponding to the functions or parameters displayed on the screen
- 5. Remote terminal provides "start" and "stop" control by an external controller
- 6. High current output up to 30A ac for 4 wires Ground Bond testing
- 7. The Signal I/O port provides remote control "start" and "stop" functions and monitor the test status of the tester
- 8. USB and RS-232C communication ports facilitate the easy & convenient communication
- 9. GPIB communication is supported as optional
- 10. Rear Output Terminal (only GPT-9900 Series)

C C USB RS-232 GPIB PC Software Premote Signal I/O Output LabVIEW Driver









GPT-99024 AC 500VA AC/DC Withstanding Voltage/Insulation Resistance/Ground Bond Tester GPT-9903A AC 500VA AC/DC Withstanding Voltage/Insulation Resistance Tester GPT-9902A AC 500VA AC/DC Withstanding Voltage Tester GPT-9901A AC 500VA AC Withstanding Voltage Tester GPT-9804 AC 200VA AC/DC Withstanding Voltage/Insulation Resistance/Ground Bond Tester GPT-9803 AC 200VA AC/DC Withstanding Voltage/Insulation Resistance Tester GPT-9802 AC 200VA AC/DC Withstanding Voltage Tester GPT-9801 AC 200VA AC Withstanding Voltage Tester

SELECTION GUIDE

FUNCTION MODEL	AC	DC	IR	GB	SWEEP
GPT-9904	√ ⊹	\checkmark	1	1	1
GPT-9903A	√ *	\checkmark	√		\checkmark
GPT-9902A	√ *	\checkmark			\checkmark
GPT-9901A	√ ☆				\checkmark
GPT-9804	\checkmark	\checkmark	\checkmark	\checkmark	
GPT-9803	\checkmark	\checkmark	1		
GPT-9802	1	\checkmark			
GPT-9801	\checkmark				

APPLICATIONS

- Safety Testing of Electrical Product in Manufacturing Power Cord Home Appliances Information Technology Equipment Medical Equipment Household and Similar Electrical Appliances Luminaires
 - Audio, Video and Similar Electronic Apparatus
- Quality Assurance Verification
- Safety Standard Compliance Pre-qualification in R&D

		GPT-9	9800 Series	GPT-9	900 Series
AC WITHSTANDING	Output-Voltage Range	0.050kV~ 5.000kV ac		0.050kV~ 5.000kV ac	
	Output-Voltage Resolution	2V/step		2V/step	
	Output-Voltage Accuracy Maximum Rated Load	±(1% of setting + 5V) [no los 200 VA (5kV/40mA)	ad]	$\pm (1\% \text{ of setting } + 5V) \text{ [no load]}$	
	Maximum Rated Load Maximum Rated Current	200 VA (5kV/40mA) 40mA (0.5kV< V<5kV): 10m	A (0.05kV <v<0.5kv)< td=""><td colspan="2">500 VA (5kV/100mA) 100mA (0.5kV< V≤5kV); 10mA (0.05kV≤V≤0.5kV)</td></v<0.5kv)<>	500 VA (5kV/100mA) 100mA (0.5kV< V≤5kV); 10mA (0.05kV≤V≤0.5kV)	
	Output-Voltage Waveform	40mA (0.5kV< V≤5kV); 10mA (0.05kV≤V≤0.5kV) Sine wave		Sine wave	
	Output-Voltage Frequency	50Hz/60Hz selectable		50Hz/60Hz selectable	
	Voltage Regulation Voltmeter Accuracy	±(1% of rdg + 5V) [full load -	→ no load]	$\pm (1\% \text{ of } rdg + 5V) \text{ [full load} \rightarrow \text{ no load]}$	
	Current Measurement Range	±(1% of rdg + 5V) 0.001mA~40.0mA		±(1% of rdg + 5V) 0.001mA~100.0mA	
	Current Best Resolution	0.001mA~40.01mA 0.001mA/0.01mA/0.1mA		0.001mA/0.01mA/0.1mA	
	AC Current Measurement Accuracy	±(1.5% of rdg+30counts)when HI SET<1.11mA		±(1.5% of rdg+30counts)when HI SET<1.11mA ±(1.5% of rdg+3counts)when HI SET≥1.11mA	
	Window Comparator Method	±(1.5% of rdg+3counts)when HI SET≥1.11mA Yes		Yes	
	ARC Detect RAMP (Ramp-Up Time)	Yes 0.1s~999.9s		Yes 0.1s~999.9s	
	RAMP (Ramp-Up Time) TIMER (Test Time)*	OFF, 0.5s~999.9s		OFF, 0.5s~999.9s	
	Sweep Function* GND	NOT Support ON/OFF		Yes ON/OFF	
DC WITHSTANDING	Output-Voltage Range	0, 050kV~6.000kV dc		0.050kV~6.000kV dc	
	Output-Voltage Resolution Output-Voltage Accuracy	2V/step ±(1% of setting + 5V) [no load]		2V/step ±(1% of setting + 5V) [no load]	
	Maximum Rated Load	50W(5kV/10mA)		100W(5kV/20mA)	
	Maximum Rated Current	10mÅ(0.5kV< V26kV); 2mA (0.05kV2V20.5kV)		20mA(0.5kV< V≦6kV); 2mA (0.05kV≦V≦0.5kV)	
	Voltage Regulation Voltmeter Accuracy	\pm (1% of rdg + 5V)[full load \rightarrow no load] \pm (1% of rdg + 5V)		\pm (1% of rdg + 5V)[full load \rightarrow no load] \pm (1% of rdg + 5V)	
	Current Measurement Range	±(1% of rdg + 5V) 0.001mA~10.0mA		0.001mA~20.0mA	
	Current Best Resolution	0.001mA/0.01mA/0.1mA		0.001mA/0.01mA/0.1mA	
	DC Current Measurement Accuracy	±(1.5% of rdg+30counts)wh		±(1.5% of rdg+30counts) when HI SET<1.11mA	
	Window Comparator Method	±(1.5% of rdg+3counts)when HI SET≥1.11mA Yes		±(1.5% of rdg+3counts)when HI SET≥1.11mA Yes	
	ARC Detect	Yes		Yes 0.1s~999.9s	
	RAMP (Ramp-Up Time) TIMER (Test Time)*	0.1s~999.9s OFF, 0.5s~999.9s		0.1s~999.9s OFF, 0.5s~999.9s	
	Sweep Function*	NOT Support		Yes	
	GND	ON/OFF		ON/OFF	
INSULATION RESISTANCE	Output Voltage Output-Voltage Resolution	50V~1000V dc 50V/step		50V~1000V dc 50V/step	
	Output-Voltage Resolution Output-Voltage Accuracy	±(1% of setting +5V)[no load	d]	±(1% of setting +5V)[no load]
	Resistance Measurement Range	1ΜΩ~ 9500ΜΩ		0.001G Ω~ 50.00G Ω	-
	Test Voltage	Measurable Range	Accuracy	Measurable Range	Accuracy
	50V≤V≤450V	1 ~ 50M Ω 51 ~ 2000M Ω	±(5% of rdg + 1count) ±(10% of rdg + 1count)	0.001 ~ 0.050G Ω 0.051 ~ 2.000G Ω	±(5% of rdg + 1count) ±(10% of rdg + 1count)
	500V≤V≤1000V		±(5% of rdg + 1count)	0.001 ~ 0.500G Ω	±(10% of rdg + 1count) ±(10% of rdg + 1count) ±(10% of rdg + 1count)
		501 ~ 9500M Ω	±(10% of rdg + 1count)	0.501 ~ 9.999G Ω 10.00 ~ 50.00G Ω	±(10% of rdg + 1count) ±(20% of rdg + 1count)
	Window Comparator Method	Yes		Yes	(
	Output Impedance RAMP (Ramp-Up Time)	600kΩ		600kΩ	
	TIMER (Test Time)	0.1s~999.9s 0.5s~999.9s		0.1s~999.9s 0.5s~999.9s	
	GND	OFF (fix)		OFF (fix)	
	Sweep Function*	NOT Support		Yes	
GROUND BOND	Output-Current Output-Current Resolution	03.00A~30.00A ac 0.01A 3A ≤I≤8A:±(1% of rdg+0.2A), 8A< I≤30A:±(1% of rdg+0.05A)		03.00A~32.00A ac 0.01A) 3A ≤ I≤8A:±(1% of rdg+0.2A), 8A< I≤32A:±(1% of rdg+	
	Output-Current Accuracy				
	Test-Voltage	6Vac max (open circuit)		6Vac max (open circuit)	
	Test-Voltage Frequency	50Hz/60Hz selectable		50Hz/60Hz selectable	
	Resistance Measurement Range	$10m \Omega \sim 650.0m \Omega$		10mΩ~650.0mΩ	
	Resistance Measurement Resolution Resistance Measurement Accuracy	$0.1m\Omega$		$0.1m\Omega$	
	Window Comparator Method	\pm (1% of rdg + 2m Ω) Yes		$\pm (1\% \text{ of } rdg + 2m \Omega)$ Yes	
	TIMER (Test Time)	0.5s~999.9s		0.5s~999.9s	
	Sweep Function* Test Method	NOT Support			Yes Four Terminal
IEMORY	Single Step Memory	Four Terminal MANU : 100 blocks		MANU : 100 blocks	
	Automatic Testing Memory	MANU : 100 blocks AUTO : 100 blocks, menu per auto : 16		AUTO : 100 blocks, menu per auto : 16	
INTERFACE	Rear Output	NOT Support		Standard	
	RS-232C USB	Standard Standard		Standard Standard	
	GPIB	Option		Option	
	Remote Terminal (Front) Signal I/O	Standard Standard		Standard Standard	
ISPLAY		240 x 64 Ice Blue Dot matrix	(LCD	240 x 64 Ice Blue Dot matr	ix LCD
OWER SOURCE	1	AC100V/120V/220V/230V+		AC100V/120V/220V/230V	
IMENSIONS & WEIGHT	1	330(W) x 148(H) x 452(D)		330(W)x148(H)x482(D)mm(GPT-9902A/9901A/9903A);
		Approx. 19kg max.		330(W)x148(H)x587(D)mm(GPT-9904); Approx. 27kg max.
he sweep function and timer off ca	in only be performed when the tester is in the s	pecial MANU mode.	Specifications	subject to change witho	ut notice. PT-9000G
RDERING INFORMA			OPTION		
	/ithstanding Voltage/Insulation Resistance/	Ground Bond Tester	Opt.1 GPIB card		H.V.)Multiplex Scanner B
PT-9903A AC 500VA AC/DC	Withstanding Voltage/Insulation Resistar	Ace Tester Opt.3 GSB-02(6CH H.V./2 OPTIONAL ASSESSOR GHT-113 High Voltage Test CHT-113 Lilly Advance		2CH G.B.)Multiplex Scanner Box	
PT-9902A AC 500VA AC/DC W PT-9901A AC 500VA AC With					
PT-9804 AC 200VA AC/DC W	/ithstanding Voltage/Insulation Resistance/				
PT-9803 AC 200VA AC/DC	Withstanding Voltage/Insulation Resistar	nce Tester	GHT-117 HV Adapter GHT-118 HV/GB Adapter	GTL-232 RS-232C Cable, 9-pin Female t 9-pin null Modem for Comput	
PT-9802 AC 200VA AC/DC ' PT-9801 AC 200VA AC With	withstanding Voltage Tester standing Voltage Tester		GHT-205 High Voltage Tes		
CCESSORIES	the second		GTL-248 GPIB Cable, appr	ox. 2m GRA-433 RAC	Adapter Panel (19", 4U
	x 1, CDx1 (complete user manual), Interlock	< Key x 1,		for G	PT-9904 only
,	st lead GHT-114 x 1 for GPT-9903A/9902A/	9901A/9803/9802/	FREE DOWNLOAD		
emote terminal male plug x 1, Te	115 x 1 for GP1-9904/9804		PC Software GPT-9000		
emote terminal male plug x 1, Te 301, Test lead GHT-114 x 1, GTL-		bsidiary			
301, Test lead GHT-114 x 1, GTL- oal Headquarters	U.S.A. Sul				
801, Test lead GHT-114 x 1, GTL- bal Headquarters DOD WILL INSTRUMEN	T CO., LTD. INSTEK	AMERICA CORP.			
801, Test lead GHT-114 x 1, GTL- bal Headquarters DOD WILL INSTRUMEN 886-2-2268-0389 F +886-2-2268	T CO., LTD. INSTEK -0639 T +1-909-3	399-3535 F +1-909-399-08	819	ГШ	ΙΠςτει
801, Test lead GHT-114 x 1, GTL- pal Headquarters POD WILL INSTRUMEN 886-2-2268-0389 F +886-2-2268 na Subsidiary	T CO., LTD. INSTEK -0639 T +1-909-3 Japan Sub	399-3535 F +1-909-399-08 osidiary		GW	INSTEI
801, Test lead GHT-114 x 1, GTL- oal Headquarters OD WILL INSTRUMEN 886-2-2268-0389 F +886-2-2268 na Subsidiary OD WILL INSTRUMENT (S	T CO., LTD. INSTEK .0639 T +1-909-3 Japan Sub Japan Sub UZHOU) CO., LTD. TEXIO	399-3535 F +1-909-399-08 osidiary TECHNOLOGY CO	RPORATION.		
801, Test lead GHT-114 x 1, GTL- oal Headquarters OD WILL INSTRUMEN 886-2-2268-0389 F +886-2-2268 na Subsidiary OD WILL INSTRUMENT (S	T CO., LTD. INSTEK -0639 T +1-909-3 Japan Sub Japan Sub UZHOU) CO., LTD. TEXIO T -7277 T +81-45-6	399-3535 F +1-909-399-08 osidiary TECHNOLOGY CO 620-2305 F +81-45-534-7	RPORATION.		INSTEI
01, Test lead GHT-114 x 1, GTL- bal Headquarters OD WILL INSTRUMEN 86-2-2268-0389 F +886-2-2268 a Subsidiary OD WILL INSTRUMENT (S 6-512-6661-7177 F +86-512-6661 aysia Subsidiary	T CO., LTD. INSTEK -0639 T +1-909-3 Japan Sub Japan Sub UZHOU) CO., LTD. TEXIO -7277 T +81-45-0 Korea Sub Korea Sub	399-3535 F +1-909-399-08 osidiary TECHNOLOGY CO 620-2305 F +81-45-534-7 osidiary	RPORATION.		
801, Test lead GHT-114 x 1, GTL- bal Headquarters DOD WILL INSTRUMEN 886-2-2268-0389 F +886-2-2268 na Subsidiary OD WILL INSTRUMENT (S 65-512-6661-7177 F +86-512-6661 aysia Subsidiary OD WILL INSTRUMENT (S	T CO., LTD. INSTEK .0639 T +1-909-3 Japan Sub Japan Sub UZHOU) CO., LTD. TEXIO .7277 T +81-45-4 Korea Sub Korea Sub EA) SDN. BHD. GOOD W	399-3535 F +1-909-399-08 osidiary TECHNOLOGY CO 620-2305 F +81-45-534-7 osidiary WILL INSTRUMENT K(RPORATION.		INSTER
temote terminal male plug x 1, Te 801, Test lead GHT-114 x 1, GTL- bal Headquarters DOD WILL INSTRUMEN 886-2-2268-0389 F +886-2-2268 na Subsidiary DOD WILL INSTRUMENT (S 86-512-6661-7177 F +86-512-6661 laysia Subsidiary DOD WILL INSTRUMENT (S 604-6111122 F +604-6115225 ope Subsidiary	T CO., LTD. INSTEK .0639 T +1-909-3 Japan Sub Japan Sub UZHOU) CO., LTD. TEXIO .7277 T +81-45-4 Korea Sub Korea Sub EA) SDN. BHD. GOOD W	399-3535 F +1-909-399-08 osidiary TECHNOLOGY CO 620-2305 F +81-45-534-7 osidiary	RPORATION.		

Europe Subsidiary GOOD WILL INSTRUMENT EURO B.V.

T +31(0)40-2557790 **F** +31(0)40-2541194

India Subsidiary GW INSTEK INDIA LLP.

T +91-80-6811-0600 F +91-80-6811-0626





Facebook

LinkedIn